
# AIT Package Level EMI/RFI Conformal Shielding Solutions

- EMC8660 applied to component packages before soldering for proven performance of over 90 dB EMI/RFI shielding effectiveness from MHz to GHz
  - ☐ Heat releasing pad (HRP-500M) for protecting contacts of BGA packages during coating processes
- EMC8130 applied to onboard level component packages for proven performance of over 90 dB EMI/RFI shielding effectiveness from MHz to GHz
  - ☐ Onboard component package edge insulation protection moisture barrier seal (OBS7130)
- ☐ Jetting dispense spray component package level EMI/RFI shielding coating
  - ☐ Partnered jet-dispense spray equipment and tooling system and solution

#### Wireless communication at higher frequencies from 3G to 5G demands the component packages to be in much closer proximity of and more interference between each other




High frequency mobile devices from 3G to 4G with components much closers and generating signals and electromagnetic radiation that affects each others processing or interference. With the advances of G5 and the coming 6G cellular and wireless Internet communication that operates at 6GHz and higher, the need of effective RF electromagnetic interference (RFI/EMI) shielding between the devices onboard of the cellular, computer and communication devices that have high shielding effectiveness, cost effective and spacing saving becomes more demanding.

The demand for higher frequency operations also dictates much closer spacing between component packages and thus traditional solder metal cans shielding is not applicable or effective. The package level shielding becomes a necessity. Highly conductive coating on the components from the top to all sides other than the soldering contact interface have been proven to be the most reliable and cost-effective solution.

With over 35 years in providing EMI/RFI shielding coating and sealant to military electronics, AIT has one of the most extensive experience in providing these component package level shielding applications. Besides providing the necessary micron level coating (4-8 micron thickness) with more than 90 dB shielding effective and if necessary with thicker coating to 110dB shielding can be achieved with AIT package level conformal conductive coatings.

These coating while mostly used to coat the component packages before they are attached to the circuit board, AIT also provides shielding solution that can be directly applied on the solder component packages for shielding enhancement or as manufacturing process.



## Traditional metal lid shield covering the component packages cannot be used in late 4G to 5G smartphones that demand the component packages to be in much closer proximity of and more interference between each other




Component package conformal conductive shielding becomes a necessity for late 4G devices


From 3G to 5G and the coming 6G cellular and wireless Internet communication that operates at 6GHz and higher, the need of effective RF electromagnetic interference (RFI/EMI) shielding between the devices onboard of the cellular, computer and communication devices that have high shielding effectiveness, cost effective and spacing saving becomes more demanding.

The move to higher frequency operations also dictates much closer spacing between component packages and thus traditional solder metal lid cans shielding is not applicable or effective.

The package level shielding becomes a necessity. Highly conductive coating on the components from the top to all sides other than the soldering contact interface have been proven to be the most reliable and cost-effective solution.




Individual component package with metal lid shielding is cost effective and technically viable for 3G and early 4G devices





### EMI/RFI Shielding Effectiveness on Component Package Level with Soldered Lids are Not as Effective for Ultra-High Frequency Devices






Comparative Technologies and Costs			
	Vacuum Metal Sputtering	Jet Spray Dispensing	
Package Dimension	10mmx10mmx1.0mm	10mmx10mmx1.0mm	
Relative Productivity	<10,000 units per hour	> 30,000 units per hour	
Floor Space Requirement	15-30 sq meter	3-5 sq meter	
Average Capital Investment	US\$3-8 million	US\$0.2-0.5 million	
Estimated Cost Per Package	>>U\$\$0.01	~US\$0.01	

With the advances of 5G that operates at 6GHz and higher, the need of effective RF electromagnetic interference (RFI/EMI) shielding between the devices onboard of the cellular, computer and communication devices becomes much more demanding.

- The demand for higher frequency operations also dictates much closer spacing between component packages and thus traditional soldered metal cans shielding is not applicable or effective. High vacuum sputtering deposition is much more expensive than jet spray dispensing. <a href="http://www.ultraspray.com/usi advanced adoption of emi shielding/">http://www.ultraspray.com/usi advanced adoption of emi shielding/</a>
- The package level shielding becomes a necessity. Highly conductive coating on the components from the top to all sides other than the soldering contact interface have been proven to be the most reliable and cost-effective solution.
- Conductive coating while mostly used to coat the component packages before they are attached to
  the circuit board, AIT also provides shielding solution that can be directly applied on the solder
  component packages for shielding enhancement or as manufacturing process.

### EMI/RFI Shielding Effectiveness on Component Package Level with Direct Conductive Coating



Component package conductive coating must attached to the molding compound:

- To form thin conductive coating conformal to the molded component package
  - 4-8 micron coating for up to 90dB shielding effectiveness
  - 15-25 micron coating for up to 110dB and up for shielding effectiveness
- Covering all 5 sides without affecting contact interconnection interface surface
- Jet-spray coating on component package level, or judicial and selectively on radiating component package on board level


### EMC8660 and EMC8130 Package Level Conductive Spray Coating with Unparalleled Performance

#### Rapid Low Temperature Curing for Low Stress and No Warpage:

- 150°C for 10-30 minutes, or
- 125°C for 45-60 minutes, or
- 100°C for 2+ hours
- Lower temperature curing for lower stress on packages and ultra low shrinkage

#### Molecular Structure Designed to Absorb Thermal Stresses:

- Outstanding thermal cycling compatibility from -65C to 150°C
- No Crack
- No Voids



#### <u>Uniform Conductive Coating with</u> <u>Programmable Jet Spray:</u>

- Outstanding Conductivity:  $< 2x10^{-5} \Omega$ -cm Resistivity
- 4-10µ for >90 dB shielding effectiveness
- 15-25µ for >110 dB shielding effectiveness


#### Fast Air Drying into Dry Film on Component Packages for Ease of Handling:

- Ambient drying as soon as spraying is finished
- Solid and dry film before curing

#### No Bleed Coating with Controlled Thixotropy for Defined Edge Flow:

- · Outstanding adhesion onto molding compound surfaces
- Controlled flow for onboard direct application
- No bleeding onto neighboring board areas and underneath the component


### Component Package Level Conductive Spray Coating Requires a Sealing Pad for Protection and Handling



#### Jet-Spray conductive coating onto molding compound:

- Covering all 5 sides without affecting contact interconnection interface surface
- Solder balls and contact pins on interconnection interface side must be sealed off from jet-spray coating:
  - Needs a conformable sealing pad allowing the package solder balls and pins submerged. To withstand coating curing at temperature up to 175°C.
  - The component package must be easily picked for board attachment
  - Heat releasing pad (HRP-500M) for protecting contacts of BGA packages during coating processes

### Component Package Level Conductive Spray Coating Requires a Sealing Pad for Protection and Handling




Conductive Coating Parameters and Properties			
Product Identification	AIT EMC8660		
Material Technology	Electrically Hyper-conductive Coating		
Application and Dispensing Method	Jet Spraying, Ultrasonic Spraying		
Conductive Fillers	Proprietary sub-micron silver particulates		
Volume (Bulk) Resistivity	<2x10 <sup>-5</sup> Ω-cm		
Recommended Coating Thickness for 90dB SE	4-10 micron		
Recommended Coating Thickness for >110dB SE	15-25 micron		
Viscosity at 5 rpm	300-500 cps		
Thixotropic Index	~1.5		
Curing Temperature and Condition	100°C(120 min.) to 150°C (<30 min.) circulating ai		
Adhesion on Molding Compound and FR4	>5B (ASTM Cross Hatch Method)		
Recommended "Street Width" to Package Height			
in Carrier Supporting Pad	1:1		

#### Jet-Spray conductive coating onto molding compound:

- Covering all 5 sides without affecting contact interconnection interface surface
- Solder balls and contact pins on interconnection interface side must be sealed off from jet-spray coating:
  - Needs a conformable sealing pad allowing the package solder balls and pins submerged. To withstand coating curing at temperature up to 175°C.
  - The component package must be easily picked for board attachment
  - Heat releasing pad (GD-TR-100M for stud bumped chips, GD-TR-450M for solderballed packages) for protecting contacts of packages during coating processes

http://www.dispensing.com.tw/?action=third&id=107

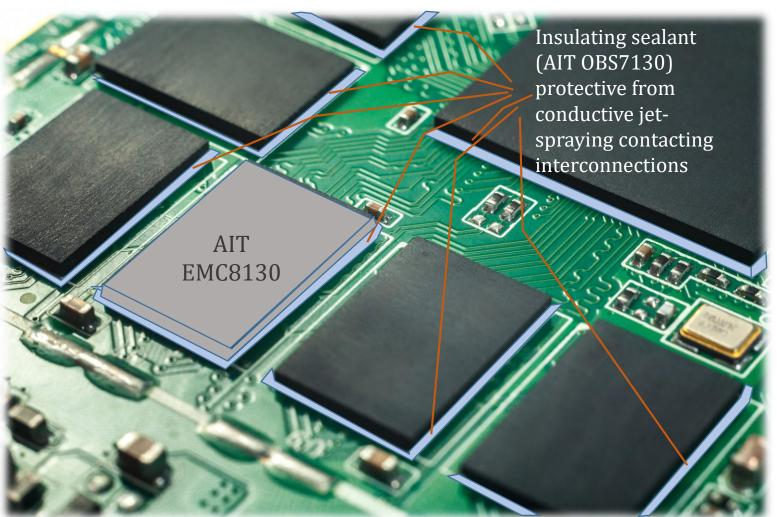
#### Board Level Component Conductive Spray Coating Requires a Sealant for Component Edges' Protection



#### Jet-Spray conductive coating onto onboard compound:

- Covering all 5 sides without affecting contact interconnection interface surface and nearby board areas
- Solder balls and contact pins on interconnection interface side must be sealed off from jet-spray coating:
  - Needs a dispensable sealant sealing all 4 sides component package edges from coating sipping into contacting with solder balls and pins.
  - Sealant capable to withstand all board level functional testing without negatively affecting its performance.
  - Sealant preferably enhances the protection against moisture, acid rain laden moisture, saltfog moisture and other negative impact environment.
- EMC8130 applied to onboard level component packages for proven performance of over 90 dB EMI/RFI shielding effectiveness from MHz to GHz
  - Onboard component package edge insulation protection moisture barrier seal (OBS7130)

#### Board Level Component Conductive Spray Coating Requires a Sealant for Component Edges' Protection



Conductive Coating and Insulating Sealant  Parameters and Properties			
Product Identification	AIT EMC8130	AIT OBS7130	
Material Technology	Electrically Hyper- conductive Coating	Electrically Insulating Sealant	
Application and Dispensing Method	Jet Spraying, Ultrasonic Spraying	Needle-Tip Dispensing	
Conductive Fillers	Proprietary sub- micron silver	Insulating Moisture Barrier Sealant	
Volume (Bulk)	<2x10 <sup>-5</sup> Ω-cm	>1x10 <sup>14</sup> Ω-cm	
Recommended		Apply to seal the edges	
Coating Thickness for 90dB SE	4-10 micron	of package to board interfaces	
Recommended		Apply to seal the edges	
Coating Thickness for		of package to board	
>110dB SE	15-25 micron	interfaces	
Viscosity at 5 rpm	300-500 cps	50,000 cps	
Thixotropic Index	~1.5	~3.5	
Curing Temperature			
and Condition	Ambient air drying	Ambient air drying	
		Seal and bond to	
Adhesion on Molding	>2B (ASTM Cross	molding compound and	
Compound and FR4	Hatch Method)	board surfaces	









smart car



tablet

\*\*\*\*

mini-console



smart glasses



portable media player



activity tracker







camera



mini-tablet





**Desktops &** 

All-In-Ones



smart house



PC Desktops







internet & media streamers

## Summary of AIT Package-Level EMI/RFI Shielding Coatings and Solutions for 5G and Ultra High Frequency Devices:

- EMC8660 applied to component packages before soldering for proven performance of over 90 dB EMI/RFI shielding effectiveness from MHz to GHz
  - Heat releasing pad (GD-TR-200M, GD-TR-450M) for protecting solder balls contacts of BGA packages during coating processes
- ☐ EMC8130 applied to onboard level component packages for proven performance of over 90 dB EMI/RFI shielding effectiveness from MHz to GHz
  - Onboard component package edge insulation protection moisture barrier on-board seal (OBS7130)
- ☐ AIT has more than 35 years of expertise in providing EMI/RFI shielding coating and sealant solutions
- ☐ Jetting dispense spray component package level EMI/RFI shielding coating
  - Partnered with jet-dispense spray equipment and tooling system and solution providers

games &

consoles